2023 Multiple Piano Festival Repertoire List & Conductor Notes (revised 9/6/23)

See the "notes" page for more specifics on the downloaded duets. (SMP=www.sheetmusicplus.com, SMD=www.sheetmusicdirect.com, MN=www.musicnotes.com, PP=www.pianopronto.com)

GROUP A1:			
<u>Hats Off to You! (Bober):</u> The Wild West	QN= 144	FJH #FJH1487	6.50
<u>Famous & Fun Duets Book 1 (Matz):</u> In the Hall of the Mountain King (Grieg)	QN= 152	ALFRED #37033	7.99
<u>Famous & Fun POP Duets Book 2 (Matz):</u> The Lion Sleeps Tonight	QN= 184	ALFRED #27706	8.99
GROUP A2:			
Spanish Ladies (Sea Shanty arr. Ecklund)	QN= 96	Download - PP	4.00
<u>Famous & Fun POP Duets Book 3 (Matz):</u> Arabian Nights <i>from Aladdin</i> (Menken)	QN= 116	ALFRED #27707	8.99
<u>Treasures for Two, Book 1 (Mier):</u> Main Street Shuffle	QN= 126	ALFRED #11753	7.95
<u>Celebrated Christmas Duets, Book 2 (Vandall):</u> Santa Claus is Coming to Town (Coots)	QN= 132	ALFRED #31462	8.50
GROUP A3:			
Premier Piano Course Duet Book 4: Scenes from Barcelona (Mier)	QN= 138	ALFRED #44624	9.50
A World of Peace (Ferreira)	QN= 112	<i>Download-</i> JWPepper.com #10945725E	5.00
Alfred Top Hits Duet Book Level 4 (ABPL): Y.M.C.A.	QN= 132	ALFRED #17168	9.99
GROUP B1:			
Walking in the Air (Blake/ Peberdy)	QN= 100	Download - SMP	4.99
Premier Piano Course Duet Book 5: Rumba de la noche (Springer)	QN= 132	ALFRED #44625	9.50
Southwest Landscapes (Bober): Majestic Grand Canyon	QN= 108	ALFRED #29967	7.99
Dear Theodosia <i>from Hamilton</i> (Miranda/ Baumgartner) (Also in the <u>Hamilton Duet Book</u> : Hal Leonard #HL00362577 \$19.99)	QN= 100	Download - SMD	4.99
GROUP B2:			
The Grand Finale (Rollin)	QN= 112	ALFRED #19744	5.50
Dance of the Knights from Romeo & Juliet (Prokofiev/ G.C.)	QN= 108	Download (see notes)	free
Angry Birds Theme - LEVEL 3 (Pulkkinen/ Madeira)	QN= 108	Download - SMP	7.99
GROUP C:			
Deck the Halls… and Boogie! (arr. Peberdy)	QN= 144	Download - SMP	3.99
If I Didn't Have You from Monsters Inc. (Newman/ Tedesco & Heyde)	HN= 84	Download- MN	9.99
The Avengers (Silvestri/ Bella & Lucas)	QN= 104	Download- MN	9.99
Primavera Op. 55 #1 from Six Pieces Romantiques (Chaminade)	DQN= 56	Download (see notes)	free
ADULTS & ALUMS:			
Sicilienne (Faure/ Brown)	EN= 112	FJH #E1001 ** also downloadable	3.50
TEACHERS:			
Tarantella from the ballet "Anyuta" (Gavrilin/ Petrof)	QN= 152	Download (see notes)	4.95

Download Information for the 2023 MPF Repertoire list:

Please let students know that any downloaded copies that are purchased should be contained/bound in a black notebook, binder, folder, etc. so that they are not dealing with loose sheets.

It is highly recommended that you DO NOT print the COVER for many of these duets because the covers will consume most of your ink or toner. Remember to print starting from the second page on those duets (indicated by an *).

Sometimes the online stores will send out discount codes, so get on their mailing lists if that sounds good to you.

Here are the places to download the specific pieces for this year:

<u>A2:</u>

Spanish Ladies (Sea Shanty arr. Ecklund): download from www.pianopronto.com https://pianopronto.com/sheet-music/piano-duets/spanish-ladies-easy-piano-duet/

<u>A3:</u>

A World of Peace (Ferreira): download from www.jwpepper.com **#10945725E** https://www.jwpepper.com/sheet-music/score-preview.jsp?pepnum=10945725E

<u>B1:</u>

Walking in the Air (Blake/ Peberdy): download from www.sheetmusicplus.com **#A0.757029** <u>https://www.sheetmusicplus.com/title/walking-in-the-air-digital-sheet-music/20596823</u>

Dear Theodosia (Miranda/ Baumgartner): download from www.sheetmusicdirect.com #486729 https://www.sheetmusicdirect.com/en-US/se/ID_No/486729/Product.aspx

B2:

Dance of the Knights *from Romeo & Juliet* (Prokofiev/ G.C.): download from https://www.smim.it/prokofiev-romeo-giulietta-spartito-pianoforte-4-mani/

* Angry Birds Theme (Pulkkinen/ Madeira): download from www.sheetmusicplus.com #A0.1181002 (make sure that this is the LEVEL 3 and not level 2 - the covers are exactly the same) <u>https://www.sheetmusicplus.com/title/angry-birds-theme-digital-sheet-music/22448676</u>

<u>C:</u>

Deck the Halls... and Boogie! (arr. Peberdy): download from www.sheetmusicplus.com **#A0.756886** <u>https://www.sheetmusicplus.com/title/deck-the-halls-and-boogie-christmas-carol-variation-for-piano-duet-digital-sheet-</u> music/20105201

If I Didn't Have You *from Monsters Inc.* (Newman/ Tedesco & Heyde): download from www.musicnotes.com **#MN0201846** <u>https://www.musicnotes.com/sheetmusic/mtd.asp?ppn=MN0201846</u>

The Avengers (Silvestri/ Bella & Lucas): download from www.musicnotes.com **#MN0196229** <u>https://www.musicnotes.com/sheetmusic/mtd.asp?</u> ppn=MN0196229&ca=0&cmpid=art_bella_lucas&utm_source=art_bella_lucas&utm_medium=campaign

 Primavera Op. 55 #1 from Six Pieces Romantiques (Chaminade): download from <u>https://imslp.org/wiki/6_Pi%C3%A8ces_romantiques%2C_Op.55_(Chaminade%2C_C%C3%A9cile)</u> ~ PRINT PAGES 2 to 7 ONLY~

ADULTS & ALUMS:

★ Sicilienne (Faure/ Brown): *can also* be downloaded from www.sheetmusicplus.com **#E1001** <u>https://www.sheetmusicplus.com/title/sicilienne-digital-sheet-music/20711946</u>

TEACHERS:

Tarantella from the ballet "Anyuta" (Gavrilin/ Petrof): download from https://www.scoreexchange.com/scores/414658.html

Good Videos to Watch & Listen to for the 2023 MPF selections:

(Some tempos may not be our chosen tempos) For the A levels and B1, you can find quite a few of the duets on YouTube)

<u>A2:</u>

Spanish Ladies: https://pianopronto.com/sheet-music/piano-duets/spanish-ladies-easy-piano-duet/

<u>B1:</u>

Dear Theodosia (part of the duet): <u>https://www.sheetmusicdirect.com/en-US/se/ID_No/486729/Product.aspx</u> Walking in the Air (only 30 seconds of the duet): https://www.sheetmusicplus.com/title/walking-in-the-air-digital-sheet-music/20596823?ac=1&aff_id=521623

<u>B2:</u>

The Grand Finale: https://www.youtube.com/watch?v=A11Lb23ZRG4

Dance of the Knights from Romeo & Juliet: (https://www.youtube.com/watch?v=AOnGJXhcdXg

Angry Birds (*the first 30 seconds only*): <u>Angry Birds Theme By Ari Pulkkinen - Digital Sheet Music For</u> <u>Score - Download & Print A0.1181002 | Sheet Music Plus</u>

<u>C:</u>

Deck the Halls... and Boogie! : <u>https://www.sheetmusicdirect.com/en-US/se/ID_No/853324/</u> Product.aspx

The Avengers: https://www.youtube.com/watch?v=IG74-B6BvYY&t=132s

If I Didn't Have You from Monsters Inc.: https://www.youtube.com/watch?v=qBwS64Jgayg&t=131s

Primavera Op. 55 #1 *from Six Pieces Romantiques*: <u>https://www.youtube.com/watch?v=9KWIDCIZYhM</u> ~ Starts at 57 SECONDS & goes until 3'34" ~

ADULTS & ALUMS:

Sicilienne: https://www.youtube.com/watch?v=OgRu3rv3M8U

TEACHERS:

 Tarantella from the ballet "Anyuta": https://www.youtube.com/watch?v=AeAD5ELLKRc

<u>Music Notes:</u>

Take all repeats that are indicated. Only Swing if the music says to. A3 and above: pedal as indicated.

<u>A2:</u>

Spanish Ladies: it says "Lilting" - that is just for the *feel* of the measure. It does NOT mean to swing.

<u>A3:</u>

Y.M.C.A. : Add a repeat from the end of m.29 back to m.3 (Audience Participation 2nd time through!) HERE ARE THE SPECIFICS:

Play the repeat at measure 10, the *first* time you play that page. Continue playing through measure 28 as written. Then, the secondo part ONLY will play measure 29. After measure 29 is played by the secondo part, both parts go to measure 3 (lyrics are "Young man, there's no need to"). This is where the audience comes in to sing along, singing the 1st line of words, and will be invited to sing until the end. Both parts play all the way to the end this time WITHOUT repeating at measure 10. The audience therefore sings only the top line of lyrics, not the second line of lyrics, listed under measures 3 - 10.

Scenes from Barcelona:

Secondo - NO pedal on measures 10,12,15, 42 and 44. The music is marked to pedal these measures, but please change the markings for just these measures (10,12,15, 42 and 44) to show no pedaling. Please follow the other pedal markings in all the other measures as written.

Secondo - please remember, as is written in the music, to play measure 48 and 50 without pedal

A World of Peace:

Tempo Change: QN = 112

Primo - play the RH in measure 25 (beat 3) going to measure 26 (beat 1) at mezzo piano (mp). Then where it says "loco" in measure 26, play that echo piano (p).

<u>Music hotes:</u>

Take all repeats that are indicated. Only Swing if the music says to. A3 and above: pedal as indicated.

<u>B1:</u>

Walking in the Air

- m. 3 Secondo mp
- m. 37 Primo mp, Secondo mf
- m. 41 Primo mf, Secondo mp
- m. 43 poco rit.
- m. 45 *a tempo*
- m. 58 Secondo *mf*
- m. 66 Secondo *mp*
- m. 69 poco rit.
- m. 71 *a tempo*
- m. 82-85 add diminuendo in Secondo to match the one in the Primo
- m. 84 rit.

Rumba do la noche

• As written – no changes

Majestic Grand Canyon

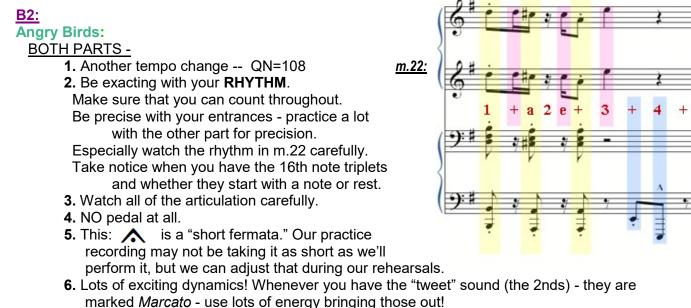
- Secondo can drop LH octaves if needed
- Tempo change m. 1 QN=112
- m. 61 (beat 4) rit.
- m. 63 QN=96

Dear Theodosia

- m. 37-43 notice the duet between the Primo L.H. and the Secondo R.H. Dynamics are *mp* except for:
 - Primo m. 37, 39, 41, and 43 are *mf*
 - Secondo m. 38 and 42 are *mf*

<u>Music hotes:</u>

Take all repeats that are indicated. Only Swing if the music says to.



7. Let's have a lot of fun with this duet!!

PRIMO -

1. Your RH is playing in the **Octave Treble Clef** (notice the little 8 on top of the clef symbol). Everything you play in the RH will be an octave higher than written.

2. In m.8, it is much easier to play the RH E's (on counts "3+" and "4") with the LH instead.




3. You can also play the RH E (count 3) in m.10 with the LH if that's more comfortable.

4. In m.12, notice the "8" over your LH's 2nd on count 4 - it is an "8va."

SECONDO -

1. In m.14, you will be tempted to play your LH chromatically on beats 3 & 4, but notice that it is **E - F - F** (no sharp).

- 2. In m.16 and m.18, RH play LEGATO throughout (no staccatos here)
- 3. NO pedal.
- 4. In m.26, notice the "8" over your LH's 3rd on count "3+" it is an "8va."



The Grand Finale: Tempo Change to qn=112

ALL TEMPOS: Beginning (m.1) qn=112, poco meno mosso (m.48) qn=94, <u>Tempo I (m.66)</u> qn=112, <u>a tempo, slightly broader (m.81)</u> qn=100 In these measures, drop down to a *mf* on count #2 : PRIMO - m.23, 27, 30, 32 SECONDO - m. 10, 14

<u>Music Notes:</u>

Take all repeats that are indicated. Only Swing if the music says to.

<u>B2:</u>

Dance of the Knights:

Since there were no markings in this duet, I have edited a copy for you (and it is included in this file - check the pages after all of the "Music Notes"), so that you can add the markings into your own copy. Anything in **GREEN** is to be added to your music. Anything in **PURPLE** is just a suggestion for different note distributions if that helps.

Here are some of the highlights:

SECONDOS - pedaling: down on count #1, up on #2, down on #3, up on #4 in these measures only: m. 1-8, m.11-17, m.23-27, m.37-44. Pedal to connect count #2 to #3 in m.46. NO pedal in any of the other measures.

SECONDOS - **CHANGE** your LH 5th in m.17 to a **D Octave** (change the top note A up to a D). SECONDOS - start grace notes just before the beat.

SECONDOS - play with a heavy, Pesante sound. Look for the tenutos as they start the Primo's melody.

PRIMOS - watch dynamic shaping carefully.

BOTH PARTS - Watch articulations carefully. Observe rests. Make sure that your rhythm is precise (and be careful NOT to play the dotted 8th-16th pattern as a swing).
 BOTH PARTS - ADD Portato to m.36

Play very dramatically!!

<u>C:</u>

Primavera:

Primos:

- -- Pay great attention to the articulation with each 2 note phrase, using a lift when indicated (ex. 1st measure, lift on beat two, but hold on beat 4 for the tie).
- -- As well, keep the two note phrases within the context of the overall dynamic
 - (ex. In m. 3 & 7 the two note phrases will actually grow for the crescendo, although in m. 27 they will be the more standard "drop-lift" feel).

<u>Secondo</u>

Experiment playing with and without pedal. Depending on the number of pianos, we may use pedal sparingly to keep a very light, elegant sound.

If I Didn't Have You:

Use the best advantage of all the articulations noted.

I recommend listening to the original movie theme recording to get a good view of the instrumentation!

<u>Music Notes:</u>

Take all repeats that are indicated. Only Swing if the music says to.

<u>C:</u>

Avengers:

There are no dynamics in your score, so please make sure to add the following:

Sec. m.1 (primo m.4) = mfm.8, count 3 = cresc. m.10, primo = f (Sec. more of a mf) m.14 = cresc.m.17 = fm.21 = drop to mfm.29 = *cresc*. m.36 = fm.39 = drop to mfPrimo m.40 = cresc.m.43 = *sub*. *p* Sec. m.44 = mpm.46 = *cresc*. Sec. m.47 = fPrimo m.48 = mfSec. m.49 (count 3) & Primo m.50 = *cresc*. Primo m.51 = fSec. m.53 = drop to mfm. 53 = *cresc*. on count 3 to a f on count 4

BOTH PARTS:

- -- In m. 4, 8, 12, 16 & 20: make the quarter notes on the 3rd and 4th beats in these measures an accented staccato, not too short, and within the dynamic context.
- -- In the main motive add a staccato to the eighth notes, to keep it crisp:

SECONDOS:

-- Work towards shaping the big melody portions (ex. m. 29-35), rather than just playing a "big sound."

PRIMOS:

- -- (missing) in m.38, ADD an 8va over the RH.
- --(typo) in m. 36, count 4, Primo should play a very short Glissando from the RH f, downwards.
- I highly recommend listening to the orchestral/ movie recording for a good "big picture" sound that we are aiming for!

Deck the Halls... and Boogie!:

Secondos:

- -- m.18, 62, 65 emphasize the two note phrases, using a staccato on the second note to keep it crisp.
- -- Keep a light LH even in the forte sections.

Primos:

- -- Think legato and don't follow the secondo's articulation, in order to have the melody soar above.
- -- Add a very brief glissando on beat 2 of m.49, from the RH bottom G up. Just a quick flash!














Licenza Creative Commons - RG 2015 - Giuseppe Cataldi (giuseppecataldi1900@gmail.com)































Licenza Creative Commons - RG 2015 - Giuseppe Cataldi (giuseppecataldi1900@gmail.com)

